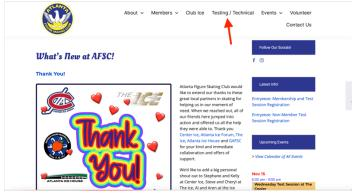
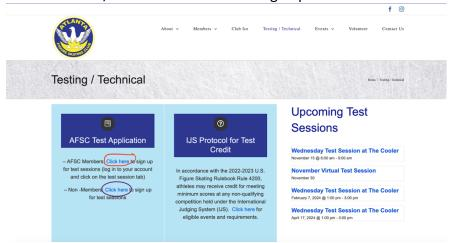
AFSC – HOW TO REGISTER FOR VIRTUAL TESTS

1. Go to the atlantafsc.com website and click on "Testing/Technical"



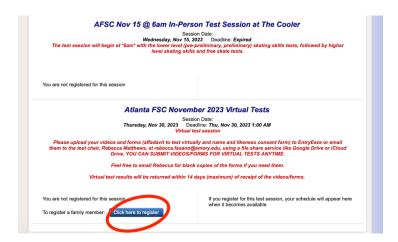
2. AFSC members/ non members: click to sign up for a test



- 3. You will be re-routed to EntryEeze; sign in
- 4. Click on "Test Sessions" in the toolbar



5. You will be re-routed to available tests; click to register for the virtual test session (NOTE: there will always be a virtual test session available every month; click on that month's session).



HOW TO SEND FORMS AND TEST VIDEOS

- Two forms are needed an affidavit to test virtually and a name/likeness consent form. Please see attached for the blank forms. Email completed forms to the test chair (testing@atlantafsc.com)
- 2. **Record your video**. The skater will need to introduce himself/herself and state the date and the test being taken. Please show the time (using a watch or clock). There should be no more than 9 skaters on the ice during the test.
- 3. **Save the video onto a file-share service** like Google Drive or iCloud drive. Send the link to the test chair (testing@atlantafsc.com).

RESULTS WILL BE RETURNED WITHIN 10 DAYS OF RECEIPT. Virtual tests can be sent to the test chair/done ANYTIME OF THE MONTH.